Thursday 4th February 2021

Hello everyone,

Just a quick message to say you are all doing FABULOUS!

We are doing some of the YUMU online music again so if you need your login message me and I will send it to you.

Don't forget to do the PE Challenges! Also, for our zoom call tomorrow we are doing to do a 'dress up theme' of 'what makes you you?' for Children's Mental Health Week. So, dress up in something that defines you!

I hope you all have a fun day and enjoy doing the learning!

Mrs Cole





Subject Resources List

Handwriting:

- Whiteboard
- Whiteboard pen OR
- Pencil
- Exercise Book/Paper

Phonics:

- Whiteboard
- Whiteboard pen
- Pencil
- Exercise book
- Watercolour paint and white crayon/bird seed/sensory medium to write in

Maths:

- Some items representing 6, 7 and 8
- · Pencil
- · Paper or Exercise book

Literacy:

- · Your story map drawings from yesterday
- · Exercise book or paper
- · Pencil
- · Phonics mat

Dough Disco:

Your dough

Music:

Yumu login

Geography:

- a magnet
- piece of tin foil
- needle
- water

PE for	the
whole	week

Remember to take part in the PE challenges for this week and don't forget to send me your scores (outlined in the document posted on ClassDojo).

Handwriting (10 minutes)

Can you practice the letter v?

Try writing:


N

van

vroom

a van went vroom

This video might help:



https://www.youtube.com/watch?v=Www-EkGuQ5c

Phonics (20-30 minutes)

Today we are revising the 'sh' digraph. Watch the Phonics Fairy's video below:



sh, shh, we have a plan!

Login details:

https://ttsstorytimephonics.co.uk/


Username: Sporle Primary

Password: XA\$li@VB!QM8NqSh8iyeQHMg

Task:

Practice reading the tricky troll words 'was' and 'she' today from your key skills pack. You could ask your grown up to write them on post it notes and stick around the house for you to find and read.

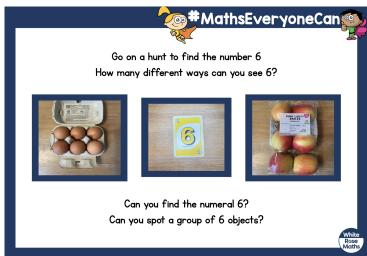
Use these 'sh' words and trace them in a tray filled with bird seed or use a white crayon to write them and use a blue watercolour over the top to reveal it! Or use washing up liquid in a bag, chalk, oats etc.



As you write the word, look for the 'sh' digraph, does it come at the beginning or the end?

Maths (20 minutes) Today we are learning about the composition of 6, 7 and 8!


Starter:



Do the same for the numbers 7 and 8!

Now complete this challenge, you could use dominoes at home to help you:

Dotty Dominoes Composition of 6, 7 and 8



Now play this game to consolidate your learning! You can play all the levels of this game:



https://www.topmarks.co.uk/learning-tocount/ladybird-spots

Geography (15-20 minutes) What is a compass and how can you make a compass at home?

Watch the teaching video below:



https://www.loom.com/share/632lb387f8dc406bbde8 b645682592ae

Here is a video showing you how you can make a compass from a magnet, piece of tin foil, needle and water:

https://www.youtube.com/watch?v=ldSG qVF83M

Task:

Make yourself a compass and figure out which way these things face:

- The front door
- · Your bed
- The fridge
- · Something outside your house

Take a picture of each of these with you using your homemade compass!

Literacy (20 minutes)

Lost and Found Story Writing

Task: Over today and tomorrow, I would like you to write some sentences for the story of 'Lost and Found'. Grown-ups, in the video I will explain what I would like your child to do.

Watch the teaching video modelling how to do this:



Reception Literacy Thursday 4th February 202

https://www.loom.com/share/45764flcfbbf4la2be2bf 8123883978a

Story time/ Dough Disco Watch the video below:

https://www.youtube.com/watch?v=BOLR3pQt8zg



Cosmic Kids Yoga/<mark>Singing</mark>

Log into your YUMU account and have a go at doing a music session:

https://charanga.com/yumu/login?redirected_from_cmw=y

Use your login details we have provided. Drop me a message on Class Dojo if you have problems accessing the site.

