Thursday 4th February 2021

Good morning Hedgehogs, I loved seeing all your dens yesterday and lots of you cooking!

Have a terrific Thursday.

Mrs Hoddy

Subject Resources List

Handwriting:

- Whiteboard
- Whiteboard pen OR
- Pencil
- Exercise Book/Paper

Phonics:

- Whiteboard
- Whiteboard pen
- Pencil
- Exercise book
- watercolour paint and white crayon/ bird seed/ sensory medium to write in

Dough Disco

your dough

Music:

Yumu login

Geography:

- a magnet,
- piece of tin foil,
- needle
- water

Handwriting (10 minutes)

Can you practice the letter w?

Try writing:


м

van

NXDDM

a van went vroom

This video might help:



https://www.youtube.com/watch?v=Www-EkGuQ5c

Phonics (20-30 minutes)

Today we are revising the 'sh' digraph. Watch the Phonics Fairy's video below:



sh, shh, we have a plan!

Login details:

https://ttsstorytimephonics.co.uk/


Username: Sporle Primary

Password: XA\$Ii@VB!QM8NqŠh8iyeQHMg

Task:

Practice reading the tricky troll words 'was' and 'she' today from your key skills pack. You could ask your grown up to write them on post it notes and stick around the house for you to find and read.

Use these 'sh' words and trace them in a tray filled with bird seed or use a white crayon to write them and use a blue watercolour over the top to reveal it! Or use washing up liquid in a bag, chalk, oats etc.



As you write the word, look for the 'sh' digraph, does it come at the beginning or the end?

Maths (20 minutes)

Today we are learning about the composition of 6, 7 and 8!


Starter:



Do the same for the numbers 7 and 8!

Now complete this challenge, you could use dominoes at home to help you:

Dotty Dominoes Composition of 6, 7 and 8



Now play this game to consolidate your learning! You can play all the levels of this game:

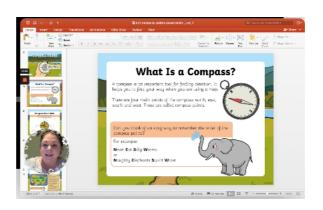


https://www.topmarks.co.uk/learning-tocount/ladybird-spots Geography (15-20 minutes)

What is a compass and how can you make a compass at home?

Watch the teaching video below:

https://www.loom.com/share/6474349ab9d544809400d a0fdf167605



Here is a video showing you how you can make a compass from a magnet, piece of tin foil, needle and water.

https://www.youtube.com/watch?v=ldSG_qVF83M

Task:

Make yourself a compass and figure out which way these things face:

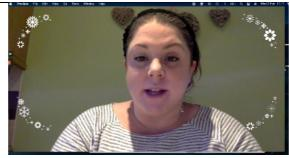
- · The front door
- · Your bed
- The fridge
- · Something outside your house

Take a picture of each of these with you using your homemade compass!

Literacy (20 minutes)

An important video for grown-ups about how to help your child write:

https://www.loom.com/share/09e4a32890794f5684437da6b60ff6lc



Task: Over today and tomorrow, I would like you to write some sentences for the story of 'Lost and Found'. Grown ups-in the video I will explain what I would like your child to do.

Story time/ Dough Disco

Watch the video below:

https://www.youtube.com/watch?v=BOLR3pQt8zg



Cosmic Kids Yoga/<mark>Singing</mark> Log into your YUMU account and have a go at doing a music session:

https://charanga.com/yumu/login?redirected_fro ____m__m=y

Use your login details we have provided. Drop me a message on Class Dojo if you have problems accessing the site.

